TREASURY MANAGEMENT MID-YEAR UPDATE 2023/24

Finance & Investment Advisory Committee - 2 November 2023

Report of: Deputy Chief Executive and Chief Officer - Finance & Trading

Status: For Decision

Also considered by:

Cabinet - 9 November 2023

Key Decision: No

Executive Summary: This report gives details of treasury activity in the first half of the current financial year, recent developments in the financial markets and fulfils the reporting requirements of the Chartered Institute of Public Finance and Accountancy (CIPFA) Code of Practice on Treasury Management.

This report supports the Key Aim of: efficient management of the Council's resources.

Portfolio Holder: Cllr.Kevin Maskell

Contact Officer: Jessica Booth, Ext. 7436

Recommendation to Finance & Investment Advisory Committee:

That Cabinet be asked to note the Treasury Management Mid-Year Update for 2023/24.

Recommendation to Cabinet:

It be RESOLVED that the Treasury Management Mid-Year Update for 2023/24 be noted.

Reason for recommendation: As required by both the Council's Financial Procedure Rules and the CIPFA Code, a mid-year report of treasury management activity is to be presented to Members for approval.

Introduction and Background

Capital Strategy

- In December 2021, the Chartered Institute of Public Finance and Accountancy (CIPFA), issued revised Prudential and Treasury Management Codes. These require all local authorities to prepare a Capital Strategy which is to provide the following:
 - a high-level overview of how capital expenditure, capital financing and treasury management activity contribute to the provision of services;
 - an overview of how the associated risk is managed; and

• the implications for future financial stability.

Treasury Management

- The Council operates a balanced budget, which broadly means cash raised during the year will meet its cash expenditure. Part of the treasury management operations ensure this cash flow is adequately planned, with surplus monies being invested with approved counterparties, providing adequate liquidity initially before considering optimising investment return.
- The second main function of the treasury management service is the funding of the Council's capital plans. These capital plans provide a guide to the borrowing need of the Council, essentially the longer-term cash flow planning to ensure the Council can meet its capital spending requirements. This management of longer-term cash may involve arranging long or short-term loans, or using longer term cash flow surpluses, and on occasion any debt previously drawn may be restructured to meet Council risk or cost objectives.
- 4 Accordingly, treasury management is defined as:

"The management of the local authority's borrowing, investments and cash flows, its banking, money market and capital market transactions; the effective control of the risks associated with those activities; and the pursuit of optimum performance consistent with those risks."

Introduction

- This report has been written in accordance with the requirement of the CIPFA Code of Practice on Treasury management (revised 2021.) The primary requirements of the Code are as follows:
 - Creation and maintenance of a Treasury Management Policy Statement which sets out the policies and objectives of the Council's treasury management activities.
 - Creation and maintenance of Treasury Management Practices which set out the manner in which the Council will seek to achieve those policies and objectives.
 - Receipt by the full Council of an annual Treasury Management Strategy Statement – including the Annual Investment Strategy and Minimum Revenue Provision Policy – for the year ahead, a Mid-year Review Report and an Annual Report, covering activities during the previous year.
 - Delegation by the Council of responsibilities for implementing and monitoring treasury management policies and practices and for the execution and administration of treasury management decisions.
 - Delegation by the Council of the role of treasury management strategy and policies to a specific named body. For this Council the delegated body is the Finance & Investment Advisory Committee.
 - This mid-year management report has been prepared in compliance with CIPFA's Code of Practice on Treasury Management and covers the following:

- An economic update for the first half of the 2023/24 financial year;
- A review of the Treasury Management Strategy Statement and Annual Investment Strategy;
- The Council's capital expenditure, as set out in the Capital Strategy, and prudential indicators;
- A review of the Council's investment portfolio for 2023/24
- A review of the Council's borrowing strategy for 2023/24
- A review of any debt rescheduling undertaken in 2023/24
- A review of compliance with Treasury and Prudential Limits for 2023/24

Economic Update

- 7 The first half of 2023/24 saw;
 - Interest rates rise by a further 100 basis points (bps), taking Bank Rate from 4.25% to 5.25%.
 - Short, medium and long-dated gilts remained elevated as inflation continually surprised to the upside.
 - A 0.5% decline in real Gross Domestic Product (GDP) in July, mainly due to more strikes.
 - Core Consumer Price Inflation (CPI) inflation declining to 6.2% in August from 7.1% in April and May, a then 31 years high.
 - A cooling in labour market conditions, but no evidence yet that it has led to an easing in wage growth (as the 3 month year on year (3myy) growth of average earnings rose to 7.8% in August, excluding bonuses).
- The 0.5% month on month (m/m) fall in GDP in July suggests that underlying growth has lost momentum since earlier in the year. Some of the weakness in July was due to there being almost twice as many working days lost to strikes in July (281,000 days) than in June (160,000 days). But with output falling in 10 out of the 17 sectors, there is an air of underlying weakness.
- 9 The fall in the composite Purchasing Managers Index from 48.6 in August to 46.8 in September left it at its lowest level since COVID-19 lockdowns reduced activity in January 2021. At face value, it is consistent with the 0.2% quarter on quarter (q/q) rise in real GDP in the period April to June, being followed by a contraction of up to 1% in the second half of 2023.
- 10 The 0.4% m/m rebound in retail sales volumes in August is not as good as it looks as it partly reflected a pickup in sales after the unusually wet weather in July. Sales volumes in August were 0.2% below their level in May, suggesting much of the resilience in retail activity in the first half of the year has faded.
- 11 As the growing drag from higher interest rates intensifies over the next six months, we think the economy will continue to lose momentum and soon fall into a mild

recession. Strong labour demand, fast wage growth and government handouts have all supported household incomes over the past year. And with CPI inflation past its peak and expected to decline further, the economy has got through the cost-of-living crisis without recession. But even though the worst of the falls in real household disposable incomes are behind us, the phasing out of financial support packages provided by the government during the energy crisis means real incomes are unlikely to grow strongly. Higher interest rates will soon bite harder too. We expect the Bank of England to keep interest rates at the probable peak of 5.25% until the second half of 2024. Mortgage rates are likely to stay above 5.0% for around a year.

- 12 The tightness of the labour market continued to ease, with employment in the three months to July falling by 207,000. The further decline in the number of job vacancies from 1.017m in July to 0.989m in August suggests that the labour market has loosened a bit further since July. That is the first time is has fallen below 1m since July 2021. At 3.0% in July, and likely to have fallen to 2.9% in August, the job vacancy rate is getting close to 2.5%, which would be consistent with slower wage growth. Meanwhile, the 48,000 decline in the supply of workers in the three months to July offset some of the loosening in the tightness of the labour market. That was due to a 63,000 increase in inactivity in the three months to July as more people left the labour market due to long term sickness or to enter education. The supply of labour is still 0.3% below its pre-pandemic February 2020 level.
- 13 But the cooling in labour market conditions still has not fed through to an easing in wage growth. Whilst the monthly rate of earnings growth eased sharply from an upwardly revised +2.2% in June to -0.9% in July, a lot of that was due to the one-off bonus payments for NHS staff in June not being repeated in July. The headline 3myy rate rose from 8.4 (revised up from 8.2%) to 8.5%, which meant the UK wage growth remains much faster than in the US and in the Euro-zone. Moreover, while the Bank of England's closely watched measure of regular private sector wage growth has eased a touch in July, from 8.2% 3myy in June to 8.1% 3myy, it is still well above the Bank of England's prediction for it to fall to 6.9% in September.
- 14 CPI inflation declined from 6.8% in July to 6.7% in August, the lowest rate since February 2022. The biggest positive surprise was the drop in core CPI inflation, which declined from 6.9% to 6.2%. That reverses all the rise since March and means the gap between the UK and elsewhere has shrunk (US core inflation is 4.4% and in the Euto-zone it is 5.3%). Core goods inflation fell from 5.9% to 5.2% and the further easing in core goods producer price inflation, from 2.2% in July to a 29-month low of 1.5% in August, suggests it will eventually fall close to zero. But the really positive development was the fall in services inflation from 7.4% to 6.8%. That also reverses most of the rise since March and takes it below the official forecast of 7.2% the Bank of England published in early August.
- 15 In its latest monetary meeting on 20 September, the Bank of England left interest rates unchanged at 5.25%. The weak August CPI inflation release, the recent loosening in the labour market and the downbeat activity surveys appear to have convinced the Bank of England that it has already raised rates far enough. The minutes show the decision was "finely balanced". Five MPS members (Bailey,

- Broadbent, Dhingra, Pill and Ramsden) voted for no change and the other four (Cunliffe, Greene, Haskel and Mann) voted for a 25bps hike,
- 16 Like the US Fed, the Bank of England wants the markets to believe in the higher for longer narrative. The statement did not say that rates have peaked and once again said that if there was evidence of more persistent inflation pressures "further tightening in policy would be required". Governor Bailey stated, "we'll be watching closely to see if further rates increases are needed". The Bank also retained the hawkish guidance that rates will stay "sufficiently restrictive for sufficiently long".
- 17 This narrative makes sense as the Bank of England does not want the markets to decide that a peak in rates will be soon followed by rate cuts, which would loosen financial conditions and undermine its attempts to quash inflation. The language also gives the Bank of England the flexibility to respond to new developments. A rebound in services inflation, another surge in wage growth and/or a further leap in oil prices could conceivably force it to raise rates at the next meeting on 2nd November, or even pause in November and raise rates in December.
- 18 The yield on 10-year Gilts fell from a peak of 4.74% on 17th August to 4.44% on 29th September, mainly on the back of investors revising down their interest rate expectations. But even after their recent pullback, the rise in Gilt yields has exceeded the rise in most other Developed Market government yields since the start of the year. Looking forward, once inflation falls back, Gilt yields are set to reduce further. A mild recession over the next couple of quarters will support this outlook if it helps to loosen the labour market (higher employment/lower wage increases).
- 19 The pound weakened from its cycle high of \$1.30 in the middle of July to \$1.21 in late September. In the first half of the year, the pound bounced back strongly from the Truss debacle last autumn. That rebound was in large part driven by the substantial shift up in UK interest rate expectations. However, over the past couple of months, interest rate expectations have dropped sharply as inflation started to come down, and the Bank of England called an end to its hiking cycle.
- 20 The FTSE 100 has gained more than 2% since the end of August, from around 7,440 on 31st August to 7,608 on 29th September. The rebound has been primarily driven by higher energy prices which boosted the valuations of energy companies. The FTSE 100's relatively high concentration of energy companies helps to explain why UK equities outperformed both US and Euro-zone equities in September. Nonetheless, as recently as 21st April the FTSE 100 stood at 7,914.

Interest Rate Forecasts

- 21 The Council has appointed Link Group as its treasury advisors and part of their service is to assist the Council to formulate a view on interest rates. The PWLB rate forecasts below are based on the Certainty Rate (the standard rate minus 20bps) which has been accessible to most authorities since 1st November 2012.
- 22 The latest forecast released on 25th September sets out a view that short, medium and long-dated interest rates will be elevated for some little while as the Bank of England seeks to squeeze inflation out of the economy.

Link Group Interest Rate View	25.09.23												
	Dec-23	Mar-24	Jun-24	Sep-24	Dec-24	Mar-25	Jun-25	Sep-25	Dec-25	Mar-26	Jun-26	Sep-26	Dec-26
BANK RATE	5.25	5.25	5.25	5.00	4.50	4.00	3.50	3.00	2.75	2.75	2.75	2.75	2.75
3 month ave earnings	5.30	5.30	5.30	5.00	4.50	4.00	3.50	3.00	2.80	2.80	2.80	2.80	2.80
6 month ave earnings	5.60	5.50	5.40	5.10	4.60	4.10	3.60	3.10	2.90	2.90	2.90	2.90	2.90
12 month ave earnings	5.80	5.70	5.50	5.20	4.70	4.20	3.70	3.20	3.00	3.00	3.00	3.00	3.00
5 yr PWLB	5.10	5.00	4.90	4.70	4.40	4.20	4.00	3.90	3.70	3.70	3.60	3.60	3.50
10 yr PWLB	5.00	4.90	4.80	4.60	4.40	4.20	4.00	3.80	3.70	3.60	3.60	3.50	3.50
25 yr PWLB	5.40	5.20	5.10	4.90	4.70	4.40	4.30	4.10	4.00	3.90	3.80	3.80	3.80
50 yr PWLB	5.20	5.00	4.90	4.70	4.50	4.20	4.10	3.90	3.80	3.70	3.60	3.60	3.60

Treasury Management Strategy Statement and Annual Investment Strategy Update

23 The Treasury Management Strategy (TMSS) for 2023/24 was approved by Council on 21 February 2023. There are no policy changes to the TMSS thus the details in the report update the position in light of the updated economic position.

The Council's Capital Position (Prudential Indicators)

- 24 This part of the report is structured to update;
 - The Council's capital expenditure plans;
 - How these plans are being financed;
 - The impact of the changes in the capital expenditure on the prudential indicators and the underlying need to borrow; and
 - Compliance with the limits in place for borrowing activity.

Prudential Indicator for Capital Expenditure

25 This table shows the revised estimates for capital expenditure and the changes since the capital programme was agreed at the Budget.

Capital	2023/24	Current Position	2023/24
expenditure	Original	£m	Revised
by	Budget		Budget
Directorate	£m		£m
People and	30.340	4.770	30.340
Places			
Finance and	1.830	1.443	2.917
Trading			
Total	32.170	6.213	33.092

The increase in Finance and Trading is due to carry forwards relating to the Operational Development Programme.

Changes to the Financing of the Capital Programme

26 The table below draws together the main strategy elements of the capital expenditure plans (above), highlighting the original supported and unsupported elements of the capital programme, and the expected financing arrangements of this capital expenditure. The borrowing element of the table increases the underlying indebtedness of the Council by way of Capital Financing Requirement (CFR), although this will be reduced in part by revenue charges for the repayment of debt (the Minimum Revenue Provision). This direct borrowing need may also be supplemented by maturing debt and other treasury requirements.

Capital Expenditure	2023/24 Original	2023/24 Revised Estimate
	Estimate £m	£m
Total capital expenditure	32.17	33.092
Financed by:		
Capital receipts	0.188	4.438
Capital grants	1.128	1.456
Capital reserves	0.582	1.176
Mixed funding	4.250	4.250
Total Financing	6.1448	7.070
Borrowing requirement	26.022	26.022

Changes to the Prudential Indicators for the Capital Financing Requirement (CFR), External Debt and the Operational Boundary

27 The table below shows the CFR, which is the underlying external need to incur borrowing for a capital purpose. It also shows the expected debt position over the period, which is termed the Operational Boundary.

	2023/24	2023/24
	Original	Revised
	Estimate	Estimate
	£m	£m
CFR	76.709	76.709
Net movement in CFR	25.391	25.391
Operational Boundary		
Borrowing	40.000	40.000
Other long term liabilities*	2.275	2.275
Total debt (year end position)	42.275	42.275

28 A further prudential indicator controls the overall level of borrowing. This is **the Authorised Limit** which represents the limit beyond which borrowing is prohibited and needs to be set and revised by Members. It reflects the level of borrowing which, while not desired, could be afforded in the short term, but is not sustainable in the longer term. It is the expected maximum borrowing need with some headroom for unexpected movements. This is the statutory limit determined under section 3 (1) of the Local Government Act 2003.

	2023/24 Original Estimate £m	Current Position	2023/24 Revised Estimate £m
		£m	
Authorised Limit			
Borrowing	45.000	12.394	45.000
Other long term liabilities*	2.275	2.275	2.275
Total debt	47.275	14.808	47.257
CFR* (year end position)	76.709		76.709

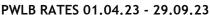
Borrowing

29 The Council's capital financing requirement (CFR) for 2023/24 is £76.709m. The CFR denotes the Council's underlying need to borrow for capital purposes. If the CFR is positive the Council may borrow from the PWLB or the market (external borrowing), or from internal balances on a temporary basis (internal borrowing). The balance of external and internal borrowing is generally driven by market conditions. The tables above show the Council has borrowings of £12.394m and has utilised cash flow funds in lieu of borrowing. This is a prudent and cost-effective approach

- in the current economic climate but will require ongoing monitoring if further upside risk to gilt yields prevails.
- 30 Despite the overall financial position and the underlying need to borrow for capital purposes (the CFR), no new external borrowing has been undertaken. The capital programme is being kept under regular review due to the effects of inflationary pressures, shortages of materials and labour. Our borrowing strategy will, therefore, also be regularly reviewed and then revised, if necessary, to achieve optimum value and risk exposure in the long-term.
- 31 It is anticipated that further borrowing will be undertaken during this financial year subject to the progression of the Capital Programme.

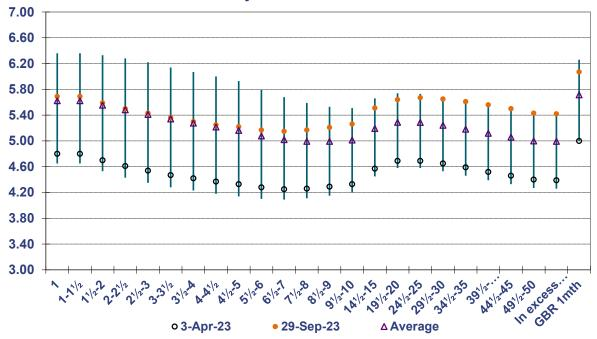
PWLB maturity certainty rates (gilts plus 80bps) year to date to 29th September 2023

- 32 Gilt yields and PWLB certainty rates were on a generally rising trend throughout the first half of 2023/24. At the beginning of April, the 5-year rate was the cheapest part of the curve and touched 4.14% whilst the 25-year rate was relatively expensive at 4.58%.
- 33 July saw short-dated rates peak at their most expensive. The 1-year rate spiked to 6.36% and the 5-year rate to 5.93%. Although, in due course, short-dated rate expectations fell, the medium dates shifted higher through August and the 10-year rate pushed higher to 5.51% and the 25-year rate to 5.73%. The 50-year rate was 4.27% on 5th April but rose to 5.45% on 28th September.
- 34 We forecast rates to fall back over the next two to three years as inflation dampens. The CPI measure of inflation is expected to fall below 2% in the second half of 2024, and we forecast 50-year rates to stand at 3.90% by the end of September 2025. However, there is considerable gilt issuance to be digested by the market over the next couple of years, as a minimum, so there is a high degree of uncertainty as to whether rates will fall that far.





PWLB Certainty Rate Variations 3.4.23 to 29.9.23



HIGH/LOW/AVERAGE PWLB RATES FOR 01.04.23 - 29.09.23

	1 Year	5 Year	10 Year	25 Year	50 Year
Low	4.65%	4.14%	4.20%	4.58%	4.27%
Date	06/04/2023	06/04/2023	06/04/2023	06/04/2023	05/04/2023
High	6.36%	5.93%	5.51%	5.73%	5.45%
Date	06/07/2023	07/07/2023	22/08/2023	17/08/2023	28/09/2023
Average	5.62%	5.16%	5.01%	5.29%	5.00%
Spread	1.71%	1.79%	1.31%	1.15%	1.18%

35 The current PWLB rates are set as margins over gilt yields as follows: -.

- **PWLB Standard Rate** is gilt plus 100 basis points (G+100bps)
- **PWLB Certainty Rate (GF)** is gilt plus 80 basis points (G+80bps)
- **PWLB Local Infrastructure Rate** is gilt plus 60 basis points (G+60bps)
- **PWLB Certainty Rate (HRA)** is gilt plus 40bps (G+40bps)

36 The **UK Infrastructure Bank** will lend to local authorities that meet its scheme criteria at a rate currently set at gilt plus 40bps (G+40bps).

Debt Rescheduling

37 Debt rescheduling opportunities have increased over the course of the past six months and will be considered if giving rise to long-term savings. However, no debt rescheduling has been undertaken to date in the current financial year.

Compliance with Treasury and Prudential Limits

- 38 It is a statutory duty for the Council to determine and keep under review the affordable borrowing limits. During the half year ended 30th September 2023, the Council has operated within the treasury and prudential indicators set out in the Council's Treasury Management Strategy Statement for 2023/24. The Deputy Chief Executive and Chief Officer Finance & Trading reports that no difficulties are envisaged for the current or future years in complying with these indicators.
- 39 All treasury management operations have also been conducted in full compliance with the Council's Treasury Management Practices.

Annual Investment Strategy

- 40 The Treasury management Strategy Statement (TMSS) for 2023/24, which includes the Annual Investment Strategy, was approved by the Council on 21st February 2023. In accordance with the CIPFA Treasury Management Code of Practice, it set out the Council's investment priorities as being;
 - Security of capital
 - Liquidity
 - Yield
- 41 The Council will aim to achieve the optimum return (yield) on its investments commensurate with proper levels of security and liquidity and with the Council's risk appetite. In the current economic climate, it is considered appropriate to keep investments short term to cover cash flow needs, but also to seek out value available in periods up to 12 months with high credit quality financial institutions, using the Link suggested creditworthiness approach, including a minimum sovereign rating and Credit Default Swap (CDS) overlay information.

Creditworthiness

42 Following the Government's fiscal event on 23rd September 2022, both S&P and Fitch placed the UK sovereign debt rating on Negative Outlook, reflecting a downside bias to the current ratings in light of expectations of weaker finances and a challenging economic outlook. Nothing further has evolved in the first half of 2023/24.

CDS Prices

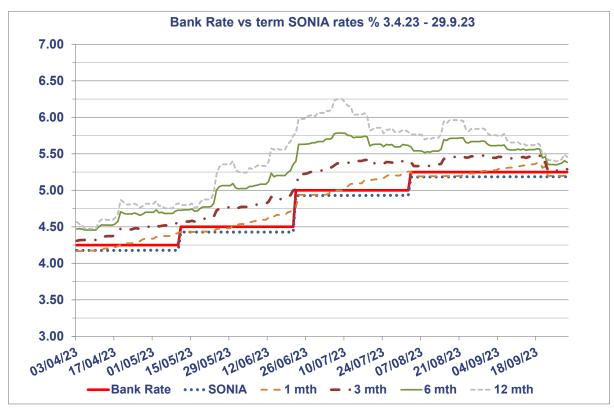
43 It is noted that sentiment in the current economic climate can easily shift, so it remains important to undertake continual monitoring of all aspects of risk and return in the current circumstances.

Investment Balances

44 The average level of funds available for investment purposes during the first half of the financial year was £15.88m. These funds were available on a temporary basis, and the level of funds available was mainly dependent on the timing of precept payments, receipt of grants and progress on the capital programme. The Council

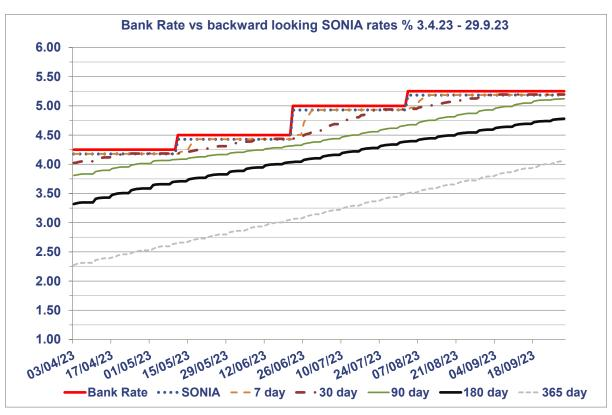
holds £5m core cash balances for investment purposes (i.e funds available for more than 1 year), which are currently invested in the Multi Asset Income Funds.

Investment performance year to date as of 29th September 2023



	Bank Rate	SONIA	1 mth	3 mth	6 mth	12 mth
High	5.25	5.19	5.39	5.48	5.78	6.25
High Date	03/08/2023	29/09/2023	19/09/2023	30/08/2023	07/07/2023	07/07/2023
Low	4.25	4.18	4.17	4.31	4.46	4.47
Low Date	03/04/2023	04/04/2023	03/04/2023	03/04/2023	06/04/2023	06/04/2023
Average	4.81	4.74	4.83	5.03	5.26	5.45
Spread	1.00	1.01	1.22	1.17	1.33	1.77

The table above covers the first half of 2023/24.



	Bank Rate	SONIA	7 day	30 day	90 day	180 day	365 day
High	5.25	5.19	5.19	5.20	5.12	4.78	4.06
High Date	03/08/2023	29/09/2023	04/09/2023	27/09/2023	29/09/2023	29/09/2023	29/09/2023
Low	4.25	4.18	4.18	4.02	3.81	3.32	2.27
Low Date	03/04/2023	04/04/2023	11/04/2023	03/04/2023	03/04/2023	03/04/2023	03/04/2023
Average	4.81	4.74	4.71	4.64	4.44	4.10	3.16
Spread	1.00	1.01	1.01	1.17	1.31	1.46	1.79

The table above covers the first half of 2023/24.

- 45 The Council's budgeted investment return for 2023/24 is £288,000, and performance for the year to date is £293,000 above budget.
- 46 The Council held £15.919m of investments as at 30th September 2023 (£16.586m at 31 March 2023) and the investment portfolio yield for the first six months of the year is 5.064% against 7 Day and 3 Month SONIA benchmarks of 4.7117% and 4.4450% respectively. A full list of investments held as at 30th September 2023 appears in Appendix A.

Fund Investments

47 In May 2022 the Council invested £5m into Multi-Asset Income Funds (MAIFs). These are 5 year investments and the amount invested can be subject to changes in valuation of the principal, which may result in a capital loss or capital gain. The current performance is shown in the table below.

Fund Name	Principal	Current	Interest Received to
	Invested	Valuation	30 September
	£m	£m	2023 £m
Aegon Asset	2.500	2.272	0.0773
Management			
Artemis	2.500	2.314	0.0626
Total	5.000	4.586	0.1399

Approved limits

48 Officers can confirm that the approved limits within the annual investment strategy were not breached during the period ended 30th September 2023.

Key Implications

Financial

The management of the Council's investment portfolio and cash-flow generated balances plays an important part in the financial planning of the authority. The security of its capital and liquidity of its investments is of paramount importance.

Legal Implications and Risk Assessment Statement

Under Section 151 of the Local Government Act 1972, the Section 151 Officer has statutory duties in relation to the financial administration and stewardship of the authority, including securing effective arrangements for treasury management.

This annual mid-year review report fulfils the requirements of The Chartered Institute of Public Finance & Accountancy's Code of Practice on Treasury Management 2021.

Treasury management has two main risks:

- Fluctuations in interest rates can result in a reduction in income from investments; and
- A counterparty to which the Council has lent money fails to repay the loan at the required time.

Consideration of risk is integral in our approach to treasury management. However, this particular report has no specific risk implications as it is not proposing any new actions, but merely reporting performance over the last six months.

Equality

The decisions recommended through this paper have a remote or low relevance to the substance of the Equality Act. There is no perceived impact on end users.

Net Zero Implications (compulsory heading - do not delete)

The decisions recommended through this paper have a remote or low relevance to the council's ambition to be Net Zero by 2030. There is no perceived impact regarding either an increase or decrease in carbon emissions in the district, or supporting the resilience of the natural environment.

Conclusions

The overall return on the Council's investments up to the end of September 2023 is above budget and the over-recovery is forecast to increase further by the end of the financial year.

The percentage yield on the portfolio is 5.00%, however, as previously noted, inflation has historically outpaced investment returns and attempts are being made to address this.

The economic situation both globally and within the Eurozone remains volatile, and this will have consequences for the UK economy. Treasury management in the current and recent financial years has been conducted against this background and with a cautious investment approach.

Appendices

Appendix A - Investment Portfolio at 30th September 2023

Appendix B - Investment returns vs RPI/CPI

Appendix C - Approved Countries for Investment

Appendix D - The Liability Benchmark

Background Papers

Treasury Management Strategy for 2023-24 - Council 21 February 2023

Adrian Rowbotham

Deputy Chief Executive and Chief Officer - Finance & Trading